

Smaller in size, but **BIG** on Capacity.

Multi-Application Centrifuge



NuAire, Inc | 2100 Fernbrook Lane | Plymouth, MN 55447 | U.S.A. | 763.553.1270 | www.nuaire.com



NU-C200R REFRIGERATED MULTI-APPLICATION CENTRIFUGE







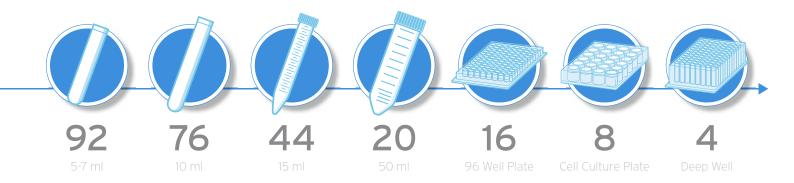
Smaller in Size, but **BIG** on Capacity

The NuWind centrifuge offers the largest capacity available relative to its footprint.

Using a 1/2 inch (13 mm) thick steel shell NuWind minimizes its exterior footprint saving you more bench space while improving safety.

This construction technique allows NuWind to focus on adding more capacity with more speed.

Capacities to Maximize your Work-flow





CLICK*SPIN

Click-Spin patented technology will allow you to exchange rotors in the simplest and fastest way possible; no tools are needed! Align the rotor with the motor shaft and it will sit and lock itself perfectly. Once installed, an audible "*CLICK*" will ensure you the rotor is properly installed.

When switching rotors per application, grasp the red dial of the rotor and twist counter-clockwise while anchoring the body of the rotor. An audible "*CLICK*" will sound and your rotor will then be unlocked from the motor shaft. You can now easily remove it and install your new rotor.

Click-Spin technology is available as a standard option on all our rotors.



New Bio-Lid Design

The unique design of our lids allows you to open and close the buckets with a single hand, and they can also be installed and removed with the buckets on the rotor.



Routine Cleaning Made Easy Contamination can hide in the tightest of places. The ability to remove a rotor within seconds makes the routine cleaning of the centrifuge bowl easy.



Application Flexibility

The simple action of a twist allows the rotor to be removed within seconds. Start a new application by placing a new rotor over the shaft. An audible "CLICK" notifies a user the rotor has been securely locked.

Security

The automatic locking feature allows a rotor to be securely installed without the worry of damage to the centrifuge.





Rotor Recognition

Safely run the centrifuge knowing a rotor can not achieve speeds over its intended use.

Touchscreen Controls

Touch makes everyone an expert. The ease of use improves user adoption. Increase the speed of your tasks. Help eliminate errors eliminate errors with clearly defined menus

Power Factor Control

The centrifuge runs constant and uniform voltage and amperage supplied to the motor; allowing 100% repeatability in the quality of the centrifugation. This feature brings you constant quality and high reliability in the results.

End of Run Notification

In addition to an audible alarm, the InSight Control Center features an end of cycle light that illuminates when centrifugation ceases operations providing a visual indication it is safe to remove your work.

InSight Electronic Control Center

Because simplicity and user-friendliness are key words when it comes to laboratory equipment, we have redefined these concepts.

NuWind Centrifuges feature the InSight Electronic Control Center (ECC). InSight ECC is a plug and play control center housing the brains of the machine. The ECC is designed with a touchscreen to simply centrifuge controls for high user adoption.

Special Features

- End of cycle light visually informs when centrifugation cycle is complete.
- Up to 100 Programs with Title description
- Imbalance calibration utilizes software to learn
- Service reminders notifies user when its time to grease centrifuge, extending product life
- A microprocessor maintains a logbook record of accessories. Notifications will inform user when to check or renew accessory.
- Service friendly, InSight be exchanged within minutes and can easily transfer programs to a new ECC minimizes downtime.





Entry Screen



The Safer Experience

Whether its laboratory safety, product benefits, or service, NuAire is the safer choice.

Imbalance Detection


The Centrifuge automatically detects and stops if the rotor is not evenly loaded. You have the option to manually set tolerance levels.

Robust Barrier Wall

Safe and durable. A 1/2 inch (13 mm) steel wall makes up the body of the centrifuge maximizing safety and laboratory footprint.

Safety Lid Lock

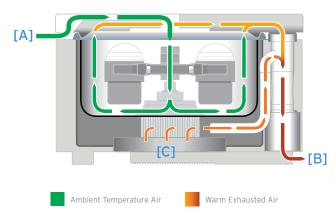
Gently open and lock the centrifuge lid with an automatic locking mechanism to keep your laboratory safe during operation.



Proper Temperature

Maintaining the proper temperature of a centrifuge chamber is a must when spinning cells, plasma, blood, and more.

Nothing Over 37°C



The NuWind ventilation system's unique first air design pulls laboratory air from the front of the unit [A]. The vortex created within the chamber propels air through the exhaust system depositing heated air on the bottom back of the unit [B]. The separation of ambient temperature laboratory air and heated exhausted air helps to maintain chamber temperature under 37°C. The warm air from the motor [C] is pulled by the Venturi effect in the flex tube and exhatusted from the bottom.

Any Speed, Any Accessory at 4°C



The NuWind powerful refrigeration system surrounds the centrifuge bowl providing the ability to maintain temperature of 4°C with any accessory at any speed.





Safety Features

- Automatic lid lock securely locks lid and CANNOT be opened during centrifugation run.
- Rotor imbalance detector centrifugation cycle shuts down if vibrations are too strong
- Rotor Recognition Each NuWind rotor is recognized and CANNOT spin over the rotor's maximum speed.

Performance Features

- The NuWind Ventilated model does not recirculate air. First air that enters the bowl to help maintain ambient temperature exhausts at a separate location not allowing for any recirculation and heat build up.
- Power Factor Control (PFC) constant uniform voltage and amperage supplied to the motor ensure the perfect centrifugation cycle.



Description	Model NU-C200V
Maximum capacity	4x625 ml x kg / bucket, 4 x buckets
Supply Voltage (Depending on the Model)	115 V ± 10% 60 Hz 230 V ± 10% 50Hz
Model Type	Ventilated
Catalogue Numbers 115V / 60 Hz 230V / 50 Hz	NU-C200V NU-C200V-E
Maximum Speed (rpm)	15,300 rpm
Maximum Relative Centrifugal Force (g)	22,380 xg
Total Power Consumed	900 Watt
Dissipated Heat (Btuh) (1 Btuh = 0.29307 W)	3071 Btuh
Fluid Coolant / Charge	Not applicable
Maintaining temperature at +4 ° C	No
Dimensions on bench $(W \ x \ D \ x \ H)$	18.1 x 22 x 13.7 inches 457 x 556 x 347 mm
Overall dimensions (W x D x H)	18.1 x 23.9 x 13.7 inches 457 x 604 x 347 mm
$\textbf{Packaging} \; (W \times D \times H)$	23.8 x 31.7 x 19.8 inches 600 x 800 x 500 mm
Net weight (excluding rotor)	156 lbs / 71 kg
Gross Weight (excluding rotor)	169 lbs / 77 kg
Maximum sound level	<u>≤</u> 60 dB(A)





Description	Model NU-C200R				
Maximum capacity	4x625 ml x kg / bucket, 4 x buckets				
Supply Voltage (Depending on the Model)	115 V ± 10% 60 Hz 230 V ± 10% 50Hz				
Model Type	Refrigerated				
Catalogue Numbers 115V / 60 Hz 230V / 50 Hz	NU-C200R NU-C200R-E				
Maximum Speed (rpm)	18,000 rpm				
Maximum Relative Centrifugal Force (g)	30,980 xg				
Total Power Consumed	2000 Watt				
Dissipated Heat (Btuh) (1 Btuh = 0.29307 W)	6824 Btuh				
Fluid Coolant / Charge	R404A / 0.35 kg				
Maintaining temperature at +4 ° C	Yes				
Dimensions on bench (W x D x H)	26.7 x 23 x 12.7 inches 322 x 675 x 582 x 322 mm				
Overall dimensions (W x D x H)	26.7 x 25 x 12.7 inches 675 x 630 x 322 mm				
$\textbf{Packaging} \; (W \; x \; D \; x \; H)$	31.7 x 31.7 x 19.8 inches 800 x 800 x 500 mm				
Net weight (excluding rotor)	242 lbs / 110 kg				
Gross Weight (excluding rotor)	255 lbs / 116 kg				
Maximum sound level	≤ 55 dB(A)				


Safety Features

- Automatic lid lock securely locks lid and CANNOT be opened during centrifugation run.
- Rotor imbalance detector centrifugation cycle shuts down if vibrations are too strong
- Rotor Recognition Each NuWind rotor is recognized and CANNOT spin over the rotor's maximum speed.

Performance Features

- The NuWind Refrigerated model can maintain 4°C temperature control with any accessory at any speed.
- Power Factor Control (PFC) constant uniform voltage and amperage supplied to the motor ensure the perfect centrifugation cycle.





Accessories

*	**	đ	3.	000	*	4	-	n Bri
Rotor NU-RX500 4x500ml	Buckets NU-B500 4x500ml		o-Lids -L500	Buckets NU-BX-DW	Rotor NU-RX250 4x250ml	NU	ucket -B250 250ml	Bio-Lids NU-L250
Rotor	Type of Tube		Part #	De	escription	Qty	Model: NU-C200V	Model: NU-C200R
	Collection Tubes (5-7ml)		NU-2T5	Insert 23 x 5ml bloc	d collection tube (Set of 4)	92		
	Collection Tubes (10-15ml)		NU-2T10	Insert 19 x 10ml blood collection tube (Set of 4)		76	-	
	Conical Tubes (15ml)		NU-2T15C	Insert 11 x 15ml conical tube (Set of 4)		44		
			NU-2T50CL	Insert 4 x 50ml conical tube (Set of 4)		16		
		Lids	NU-2T50SL	Insert 4 x 50ml self-stand tube (Set of 4)		16	_	
	Conical Tubes (50ml)		NU-2T50C* Insert 5 x		50ml conical tube (Set of 4)	20		
NU-RX500	No Lids		NU-2T50S*	Insert 5 x 50ml self-stand tube (Set of 4)		20	4500 RPM	5100 RPM
	Round Bottom Bottles	100ml	NU-2T100	Insert 1 x 100ml round bottom bottle (Set of 4)		4	- 4188xg	5350xg
	Set of 4	200ml	NU-2T200	Insert 1 x 200ml rou	ind bottom bottle (Set of 4)	4		
		400ml	NU-4T100	Insert 1 x 400ml rou	ind bottom bottle (Set of 4)	4		
	96 Well Plate Cell Culture Plate Deep Well		NU-BX-DW	Microplate Carrier (Set of 4)		16		
					16			
						4		

*Inserts cannot be used with bio-containment lids

	Type of Tube		Part #	Description	Qty	Model: NU-C200V	Model: NU-C200R	
	Collection Tubes (5-7ml)	Set of 4	NU-1T5	Insert 15 x 5ml blood collection tube (Set of 4)	60	-		
	Collection Tubes (10-15m	I) Set of 4	NU-1T10	Insert 12 x 10ml blood collection tube (Set of 4)	48			
	Conical Tubes (15ml) Set of 4		NU-1T15C	Insert 7 x 15ml conical tube (Set of 4)	28			
		Lids	NU-1T50CL	Insert 3 x 50ml conical tube (Set of 4)	12	4500 RPM 4080 xg		1000 5514
NU-RX250	Conical Tubes (50ml) Set of 4	LIUS	NU-1T50SL	Insert 3 x 50ml self-stand tube (Set of 4)	12			4800 RPM 4650 xq
	Conical Tubes (Somi) Set of 4	No Lids	NU-1T50C*	Insert 4 x 50ml conical tube (Set of 4)	16		-650 kg	
		NO LIUS	NU-1T50S*	Insert 4 x 50ml self-stand tube (Set of 4)	16			
	Round Bottom Bottles	100ml	NU-1T100	Insert 1 x 100ml round bottom bottle (Set of 4)	12			
	Set of 4	200ml	NU-1T200	Insert 1 x 400ml round bottom bottle (Set of 4)	4			

*Inserts cannot be used with bio-containment lids

Angle Rotor	Type of Tube	Part #	Description	Qty	Model: NU-C200V	Model: NU-C200R		
-	Type of Tube				15300 RPM	18000 RPM		
		NU-RA24-2	Angular Rotor 24 x 1.5/2ml 45°	24	22380 xg	30980 xg		
			Angular Rotor 30 x 1.5/2ml 45°		16000 RPM			
.	Microtubes (1.5/2ml)	NU-RA-30-2		30	2777	20 xg		
		NUL DA 40.2		40	14000 RPM	15500 RPM		
		NU-RA-48-2	Angular Rotor 48 x 1.5/2ml 45°	48	21720 xg	26620 xg		
	Microtubes (5ml)	NU-RA-16-5	Angular Rotor 16 x 5ml 45°	16	13200) RPM		
111	Microtubes (Shii)	NO NA IO S	Angular Notor to X Shir45	10	2100	DO xg		
	Conical Tubes (15ml)	NU-RA30-15	Angular Rotor 30 x 15 37°	30	3500 RPM	5100 RPM		
-40026-					3162 xg	4061 xg		
	Conical Tubes (50ml)	NU-RA-8-50	Angular Rotor 8 x 50ml 25°	8	10700 RPM	12100 RPM		
/					13000 xg	16660 xg		
Angle rotor	Type of tube		Description	Qty	Model: NU-C200V	Model: NU-C200R		
2	96 Well Plate			8				
	Cell Culture Plate Deep Well		Microplate Rotor	8	4500 RPM 3531 xg	5100 RPM 4537 xg		
Rotor NU-RHDW					5551 Xg	4551 xg		
Bio-Lid NU-LH				2				
Part #	Description			Package Inclu	ıdes			
			1 x NU-C200V: Ventilated Centrifuge					
	Package 2.0L Ventilated Large Volume		1 x NU-RX500: 4x500ml Swing-out rotor					
NU-P2VL			1 x NU-B500: Set of 4 round buckets for NU-RX500					
			1 x Set of any inserts NU-2TXXX for buckets NU-B500					
	Package 2.0L Refrigerated Large Volume		1 x NU-C200R: Refrigerated Centrifuge					
			1 x NU-RX500: 4x500ml Swing-out rotor					
NU-P2RL			1 x NU-B500: Set of 4 round buckets for NU-RX500					
			1 x Set of any inserts NU-2TXXX for buckets NU-B500					
			1 x NU-C200V: Ventilated Centrifuge					
	Package 2.0L Ventilated Small Volume		1 x NU-RX250: 4x250ml Swing-out rotor					
NU-P2VS			1 x NU-B250: Set of 4 round buckets for NU-RX250					
			1 x Set of any inserts NU-ITXXX for buckets NU-B250					
	Package 2.0L Refrigerated Small Volume		1 x NU-C200V: Refrigerated Centrifuge					
			1 x NU-RX250: 4x250ml Swing-out rotor					
NU-P2RS			1 x NU-B250: Set of 4 round buckets for NU-RX250					
			1 x Set of any inserts NU-1TXXX for buckets NU-B250					

Complete Your Laboratory

NuAire offers a variety of Laboratory Equipment to meet the needs of the research, vivarium, pharmacy, environmental laboratory and more. Join the NuAire family and complete your laboratory with complementary NuAire Quality products.



Biological Safety Cabinets



CO, Incubators



Centrifuges



Hitachi Koki Centrifuges



Microcentrifuges



Mini-Centrifuges



CLACIERS Ultralow Freezers



Laminar Airflow Workstations



Compounding Isolators



Animal Laboratory Products



Polypropylene Fume Hoods and Casework



Custom Solutions

Delivering product to the customer that is cost effective, exceeds their requirements, delivers product on-time, and increases productivity and profitability.

In every NuAire product you'll find brilliant but practical design, keen attention to detail in every phase of the fabrication and assembly process, thoroughly tested, outstanding value, and dependable service. These are the foundation for NuAire's international reputation, and practical reasons why NuAire is universally recognized as the finest. NuAire's Quality Policy to Satisfy Customers, Comply with Quality System Requirements and Continually Improve.

Sales and Service Like No Other NuAire employs a network of knowledgeable sales and service individuals some of which have been selling and servicing NuAire Laboratory Products since our inception in 1971.

Our Sales Representatives are located throughout the globe providing you with a local individual who can assist product selection, pricing, installation, training, and service throughout the life of your product. Once you buy a NuAire you're a part of our family and we'll work hard to satisfy your needs.

NuAire offers service-training classes and individualize assistance to service professionals in the laboratory community. These NuAire certified companies are located throughout the world allowing NuAire to provide service and assistance to the farthest corners of the earth. Have the option to select from multiple service vendors in your area to find a company that fits your needs.

Contracts, GPO's and many more! NuAire has a variety of Contracts set up through Group Purchasing Organizations, Government Associations, Health Systems, Universities and many more.







For more information please visit www.nuaire.com or call 1.800.328.3352

SHARE A PICTURE AND TAG YOUR NUAIRE CENTRIFUGE USING #MYNUAIRE



Your Local NuAire Partner



Call us at (844) 742-3818 or Click Here for more options.



© Copyright 2015. NuAire, Inc. All Rights Reserved. 20-1318-DB-EN-V1-201508

Request a quote online